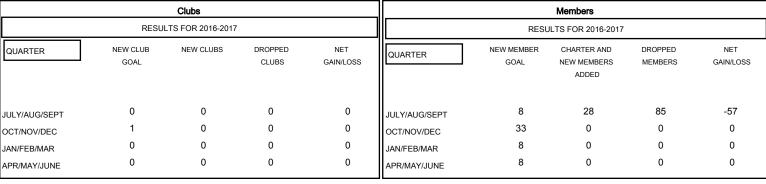


MONTHLY MEMBERSHIP PROGRESS REPORT

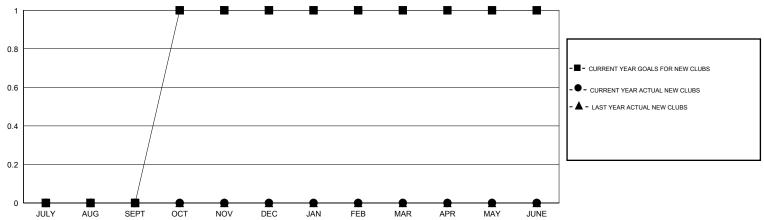
District 1 J

Results as of: 9/30/2016

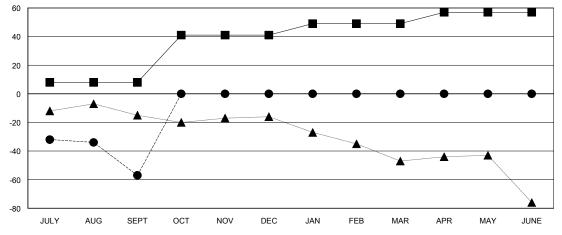




GOALS AND ACTUAL NEW CLUBS CUMULATIVE







ASSESSMENT DATA

-■-	CURRENT YEAR GOALS FOR NEW
MEMA	EDS

- CURRENT YEAR ACTUAL MEMBERS

- ▲ - LAST YEAR ACTUAL MEMBERS

DROPPED CLUBS: 0	
DROPPED MEMBERS	
DECEASED	12
CLUB CANCELLED	0
OTHER	72
TOTAL	84

19 CLUBS OF 62 ADDED 1 OR MORE NEW MEMBERS	GENDER DISTRIBUT MALE FEMALE	1,798 (80.52%) 435 (19.48%)	
CLICK HERE FOR HEALTH	FAMILY UNIT MEMBERS		168

HEAD OF HOUSEHOLD NON-HEAD OF HOUSEHOLD

81

87